GMT MONTHLY MEMBERSHIP PROGRESS REPORT

Results as of: 11/30/2017

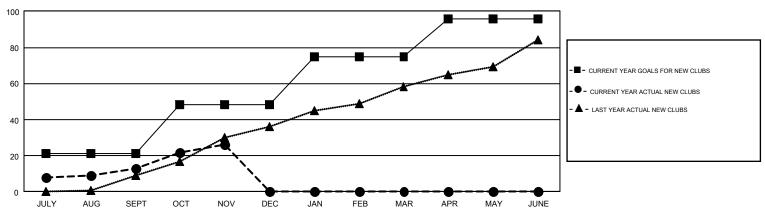
GAT Constitutional Area 6-Africa

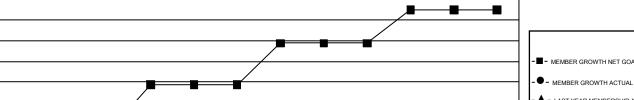
REPORT DOES NOT INCLUDE CLUBS IN UNDISTRICTED AREAS.

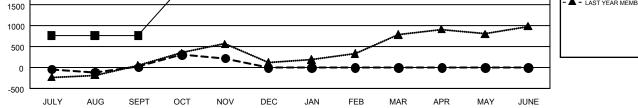
Clubs				Members				
	RESULTS FOR	R 2017-2018		RESULTS FOR 2017-2018				
QUARTER	NEW CLUB GOAL	NEW CLUBS	DROPPED CLUBS	QUARTER	MEMBER GROWTH NET GOAL	MEMBER GROWTH ACTUAL	DROPPED MEMBERS ACTUAL (including transfers)	
JULY/AUG/SEPT	21	13	16	JULY/AUG/SEPT	760	1,326	1,125	
OCT/NOV/DEC	27	13	2	OCT/NOV/DEC	1,179	986	699	
JAN/FEB/MAR	27	0	0	JAN/FEB/MAR	999	0	0	
APR/MAY/JUNE	21	0	0	APR/MAY/JUNE	797	0	0	

GOALS AND ACTUAL NEW CLUBS CUMULATIVE

GOALS AND ACTUAL MEMBERS CUMULATIVE







DROPPED CLUBS: 18		441 CLUBS OF 1,332 ADDED 1 OR MORE NEW MEMBERS	GENDER DISTRIBUTION MALE 18,807 (62.08%)		
DROPPED MEMBERS			FEMALE	11,489 (37.92%)	
DECEASED	61	CLICK HERE FOR CUMULATIVE	TOTAL FAMILY UNIT MEMBERS		3,725
CLUB CANCELLED 234 OTHER 1,525		MEMBERSHIP DATA			
			FAMILY MEMBERS PAYING HALF		2,023
TOTAL	1,820		DUES		

2000